



December 2021, Week 3, Small Group K-1 ©2021 The reThink Group, Inc. All rights reserved.







1. Fill the Bag

Put candy in the bottom of the paper bag. Only fill the bag about halfway more may make the bag too heavy to hang. Add a set of "Celebrate Jesus!" cards (Activity Page) and put loosely crumpled tissue paper over the top.

2. Seal the Bag

Fold over and crease the top of the bag twice. Staple or tape shut.

3. Punch Holes

For a paper lunch bag, punch two holes in the folded portion of the bag, one at each end. For a paper grocery bag, punch a few extra holes.

4. Add String

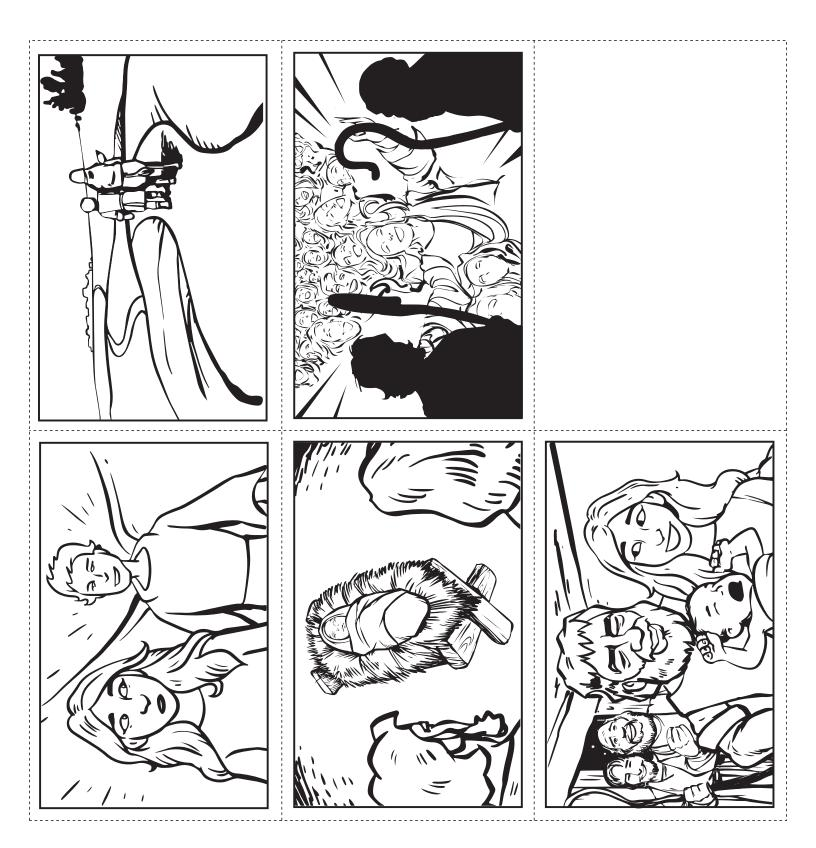
Cut yarn or twine and weave it through the punched holes.

5. Decorate

Invite kids to decorate the piñata during "Early Arriver."

6. Hang

Hang the piñata and let the fun begin!



Anyone who believes in him	will not die	but will have eternal life. John 3:16 (NIrV)
God so	that	his one
loved the	he	and only
world	gave	Son.
Anyone who believes in him	will not die	but will have eternal life. John 3:16 (NIrV)
God so	that	his one
loved the	he	and only
world	gave	Son.

What to Do: Print on cardstock and cut apart; one set for every three to four kids.

"Memory Verse Cards" NIrV Activity Page

December 2021, Weeks 1 and 3, Small Group K-1 ©2021 The reThink Group, Inc. All rights reserved.

that whoever believes in him	shall not perish	but have eternal life. John 3:16 (NIV)
For God	that	his one
so loved	he	and only
the world	gave	Son,
that whoever believes in him	shall not perish	but have eternal life. John 3:16 (NIV)
For God	that	his one
so loved	he	and only
the world	gave	Son,

What to Do: Print on cardstock and cut apart; one set for every three to four kids.

"Memory Verse Cards" NIV Activity Page

December 2021, Week 1 and 3, Small Group K-1 ©2021 The reThink Group, Inc. All rights reserved.